One day, Jesus told this story.
A man was traveling when he was met by robbers. The robbers beat him up and took everything he had. The man was left all hurt and by the side of the road.


1.

Two other men each passed by the man, but did not do anything to help him. Finally, a third man, who was a Samaritan came by. He felt badly for the man and stopped to help. He poured oil and wine into his wounds. 2.


He put bandages on the man, and took him to an inn. He gave the innkeeper money and told him to care for the man. Jesus explained that the Samaritan is the one who did what God wants us to do. We call this story,

"The Good Samaritan." 3.


Color book pages. Color Caterpillar face. Cut out this strip. Color the BACK of this strip. Glue Caterpillar head and book pieces to the Back of this strip. Glue caterpillar feet to bottom of each book piece. Fold over to make book.



Supplies: 1 printed copy of pieces, crayons, scissors, glue stick



Step 1: Color book pages and caterpillar face



Step 2: Cut out all the pieces. Turn over the middle strip and color it also.



Step 3: Glue the pieces in place as shown. Make sure the pages are in order. They are numbered!







The Parable of the Good Samaritan Luke 10:25-37 **PAGE NUMBER**

Step 4: Once all pieces are glued in place, fold between the book pages in accordion fashion. Enjoy your parable!

